

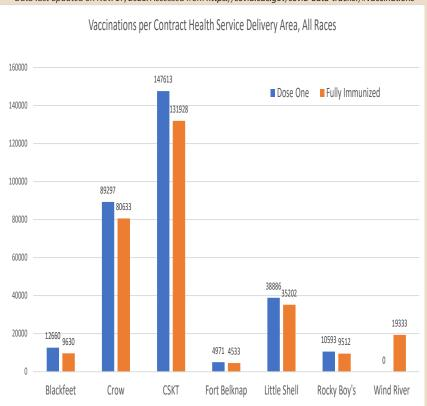
Coronavirus Disease 2019 (COVID-19) is caused by the SARS-CoV-2 virus. Symptoms can appear cold- and/or flu-like in individuals, and can sometimes cause mild to serious breathing and lung problems. The World Health Organization (WHO) has declared COVID-19 a global pandemic.

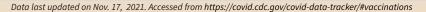
Total Cases, United States: 46,993,724	Total Cases, Montana: 184	7,394 Total Cases, Wyoming: 107,	,483
Total Deaths, United States: 760,266	Total Deaths, Montana: 2	,479 Total Deaths, Wyoming: 1,	298

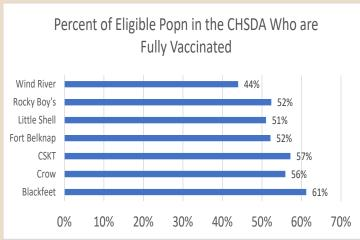
Data last updated on Nov. 17, 2021. Accessed from www.CDC.gov; https://covidtracking.com/data/state/montana; https://covidtracking.com/data/state/wyoming

	Doses Distributed	Doses Administered
National Vaccinations	553,705,305	442,005,260
Montana Vaccinations	1,598,625	1,258,064
Wyoming Vaccinations	798,655	603,509

Data last updated on Nov. 17, 2021. Accessed from https://covid.cdc.gov/covid-data-tracker/#vaccinations



























COVID-19 Case Data Nov. 17, 2021 WEEKLY UPDATE

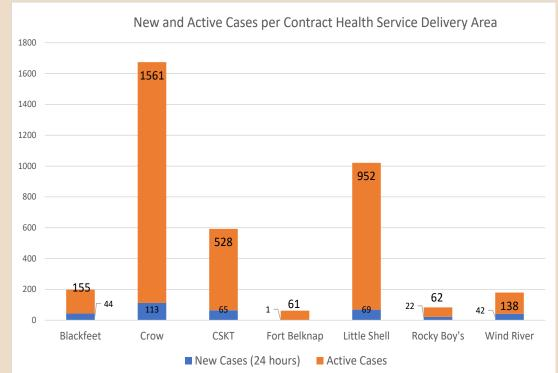
IHS Distributed COVID-19 Vaccinations	Total Doses Administered	Total Doses Distrubuted
10/10/2021	85,365	56,971
10/18/2021	87,075	57,844
10/25/2021	88,925	58,597
11/1/2021	89,265	59,793
11/8/2021	92,815	61,447

Data last updated on Nov. 17, 2021. Accessed from: https://covid.cdc.gov/covid-data-tracker/#vaccinations



ONE SMALL ASK, PLEASE WEAR A MASK

Wear a mask indoors at work. Wear a mask when you are visiting with friends. Wear a mask when you go out to shop. Always wear a mask, even if you see the same people regularly and have been fully vaccinated.



Data last updated on Nov. 17, 2021. Accessed from www.https://montana.maps.arcgis.com/ and https://health.wyo.gov/

Contract Health Service Delivery Areas, all races, defined:

- Blackfeet: Glacier & Pondera Counties
- Crow: Big Horn (3/4) & Yellowstone Counties
- CSKT: Flathead, Lake, Missoula, & Sanders Counties
- Fort Belknap: Blaine & Phillips Counties
- Little Shell: Cascade County
- Rocky Boy's: Chouteau & Hill Counties
- Wind River: Fremont & Hot Springs Counties













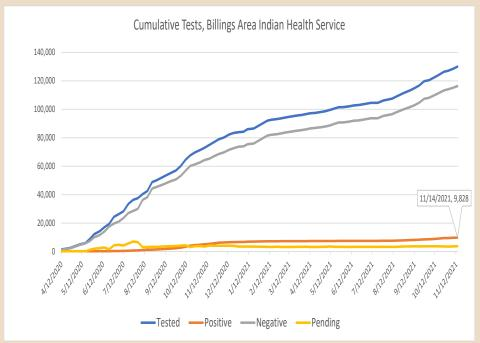




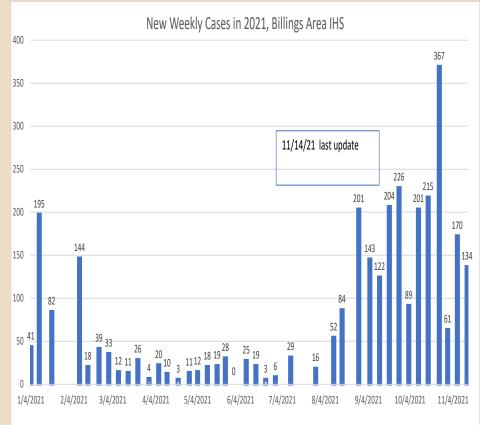




Nov. 17, 2021



Data last updated on Nov. 17, 2021. Accessed from: https://IHS.com



People Vaccinated Nationally, by CDC				
	At Least One Dose	Fully Vaccinated		
Total Population	227,133,617	195,275,904		
% of Total Population	68.40%	58.80%		
Total Population ≥12 Years of Age	225,523,235	195,138,239		
% of Total Population ≥12 Years of Age	79.50%	68.80%		
Total Population ≥ 18 Years of Age	210,296,568	182,301,804		
% of Total Population ≥ 18 Years of Age	81.40%	70.60%		
Total Population ≥ 65 Years of Age	54,339,137	47,150,081		
% of Total	99.20%	86.10%		

Data last updated on Nov. 17, 2021. Accessed from: https://covid.cdc.gov/covid-data-tracke

Data last updated on Nov. 17, 2021. Accessed from: https://IHS.com