

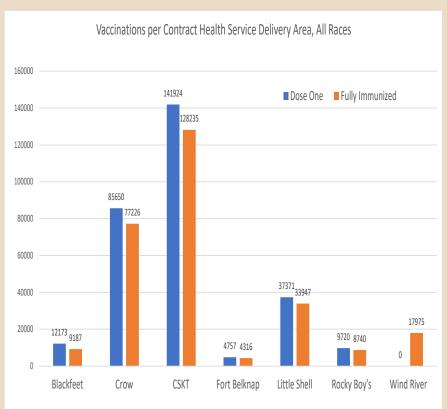
Coronavirus Disease 2019 (COVID-19) is caused by the SARS-CoV-2 virus. Symptoms can appear cold- and/or flu-like in individuals, and can sometimes cause mild to serious breathing and lung problems. The World Health Organization (WHO) has declared COVID-19 a global pandemic.

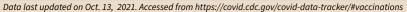
Total Cases, United States: 44,401,209	Total Cases, Montana: 1	58,680	Total Cases, Wyoming:	95,137
Total Deaths, United States: 714,243	Total Deaths, Montana:	2,070	Total Deaths, Wyoming:	1,041

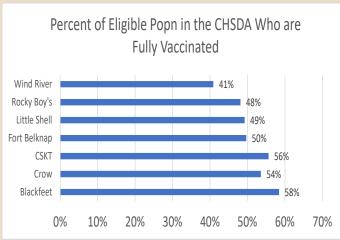
 $Data\ last\ updated\ on\ Oct.\ 13,\ 2021.\ Accessed\ from\ www.CDC.gov; https://covidtracking.com/data/state/montana; https://covidtracking.com/data/state/wyoming/$

	Doses Distributed	Doses Administered
National Vaccinations	488,178,975	403,576,826
Montana Vaccinations	1,391,745	1,121,053
Wyoming Vaccinations	690,305	540,605

Data last updated on Oct. 13, 2021. Accessed from https://covid.cdc.gov/covid-data-tracker/#vaccinations



























-19 Case Data Oct. 13, 2021

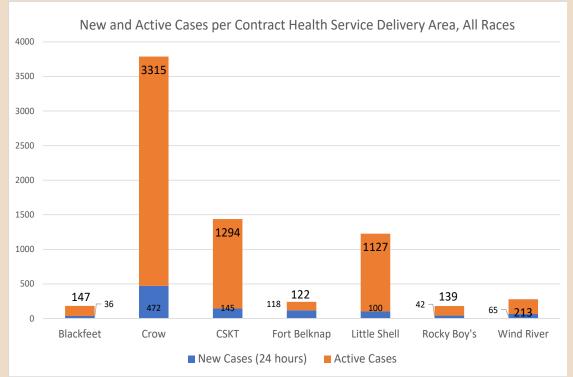
IHS Distributed COVID-19 Vaccinations	Total Doses Administered	Total Doses Distrubuted
8/30/2021	69,905	50,824
9/5/2021	75,285	51,736
9/20/2021	78,425	53,625
9/27/2021	80,095	54,305
10/4/2021	80,715	55,212

Data last updated on Oct. 13, 2021. Accessed from: https://covid.cdc.gov/covid-data-tracker/#vaccinations



ONE SMALL ASK, PLEASE WEAR A MASK

Wear a mask indoors at work. Wear a mask when you are visiting with friends. Wear a mask when you go out to shop. Always wear a mask, even if you see the same people regularly and have been fully vaccinated.



Wind River: Fremont & Hot

Contract Health Service Delivery Areas, all races, defined:

- Blackfeet: Glacier & Pondera Counties
- Crow: Big Horn (3/4) & Yellowstone Counties
- CSKT: Flathead, Lake, Missoula, & Sanders Counties
- Fort Belknap: Blaine & Phillips Counties
- Little Shell: Cascade County
- Rocky Boy's: Chouteau & Hill Counties
- **Springs Counties**

Data last updated on Oct. 13, 2021. Accessed from www.https://montana.maps.arcgis.com/ and https://health.wyo.gov/













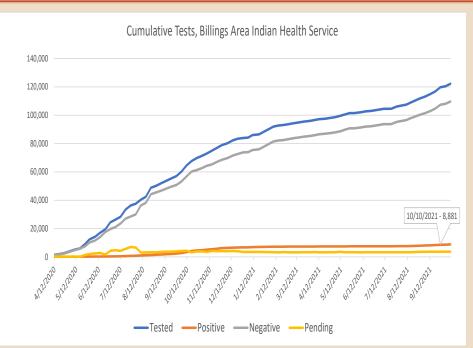




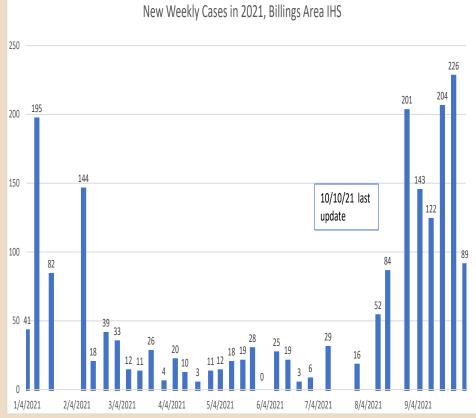




COVID-19 Billings Area Oct. 13, 2021 WEEKLY UPDATE



Data last updated on Oct. 13, 2021. Accessed from: https://IHS.com



People Vaccinated Nationally, by CDC				
	At Least One Dose	Fully Vaccinated		
Total Population	217,403,897	187,714,829		
% of Total Population	65.50%	56.50%		
Total Population ≥12 Years of Age	217,170,658	187,581,880		
% of Total Population ≥12 Years of Age	76.60%	66.20%		
Total Population ≥ 18 Years of Age	202,509,315	175,483,541		
% of Total Population ≥ 18 Years of Age	78.40%	67.90%		
Total Population ≥ 65 Years of Age	52,052,476	45,975,342		
% of Total Population =≥65 Years of Age	95.20%	84.10%		

Data last updated on Oct. 13 2021. Accessed from: https://covid.cdc.gov/covid-data-tracke