

















COVID-19 Billings Area Sept. 15, 2021 WEEKLY UPDATE

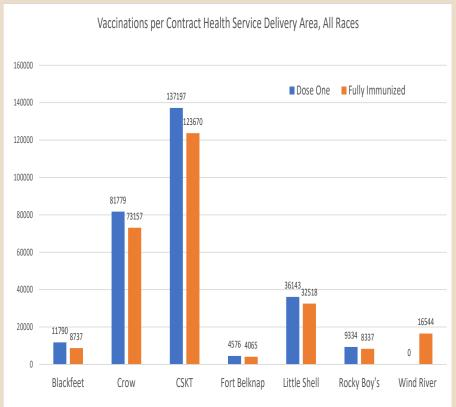
Coronavirus Disease 2019 (COVID-19) is caused by the SARS-CoV-2 virus. Symptoms can appear cold- and/or flu-like in individuals, and can sometimes cause mild to serious breathing and lung problems. The World Health Organization (WHO) has declared COVID-19 a global pandemic.

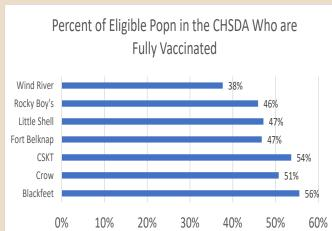
Total Cases, United States: 40,870,648	Total Cases, Montana:	133,715	Total Cases, Wyoming:	80,643
Total Deaths, United States: 656,318	Total Deaths, Montana:	1,834	Total Deaths, Wyoming:	879

Data last updated on Sept. 15, 2021. Accessed from www.CDC.gov; https://covidtracking.com/data/state/montana; https://covidtracking.com/data/state/wyoming

	Doses Distributed	Doses Administered
National Vaccinations	456,755,755	380,241,903
Montana Vaccinations	1,278,885	1,050,281
Wyoming Vaccinations	622,745	498,761

Data last updated on Sept. 8, 2021. Accessed from https://covid.cdc.gov/covid-data-tracker/#vaccinations





 $Data\ last\ updated\ on\ Sept.\ 15,\ 2021.\ Accessed\ from\ https://covid.cdc.gov/covid-data-tracker/\#vaccinations$





















COVID-19 Case Data Sept. 15, 2021 WEEKLY UPDATE

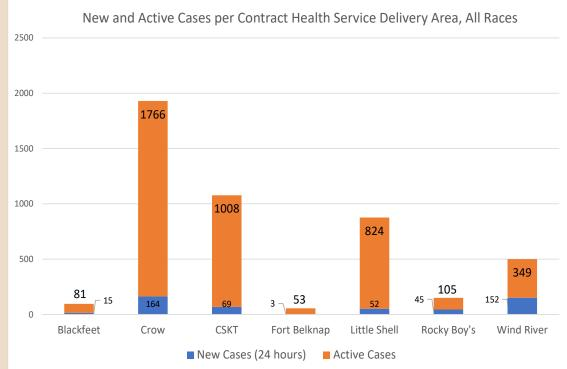
IHS Distributed COVID-19 Vaccinations	Total Doses Administered	Total Doses Distrubuted
8/10/2021	63,995	47,463
8/16/2021	65,905	49,114
8/23/2021	66,045	50,028
8/30/2021	69,905	50,824
9/5/2021	75,285	51,736

Data last updated on Sept. 15, 2021. Accessed from: https://covid.cdc.gov/covid-data-tracker/#vaccinations



ONE SMALL ASK, PLEASE WEAR A MASK

Wear a mask indoors at work. Wear a mask when you are visiting with friends. Wear a mask when you go out to shop. Always wear a mask, even if you see the same people regularly and have been fully vaccinated.



Data last updated on Sept. 15, 2021. Accessed from www.https://montana.maps.arcgis.com/ and https://health.wyo.gov/

Contract Health Service Delivery Areas, all races, defined:

- Blackfeet: Glacier & Pondera Counties
- Crow: Big Horn (3/4) & Yellowstone Counties
- CSKT: Flathead, Lake, Missoula, & Sanders Counties
- Fort Belknap: Blaine & Phillips Counties
- Little Shell: Cascade County
- Rocky Boy's: Chouteau & Hill Counties
- Wind River: Fremont & Hot Springs Counties













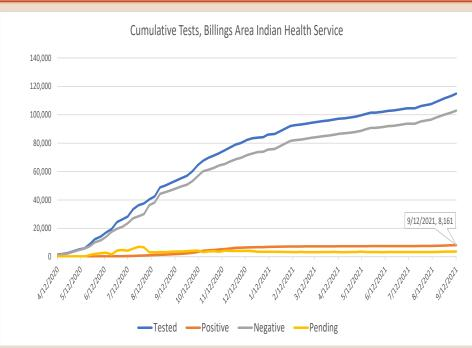




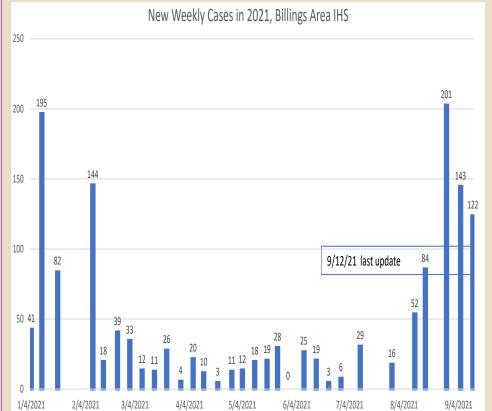




COVID-19 Billings Area Sept. 15, 2021 WEEKLY UPDATE



Data last updated on Sept. 15, 2021. Accessed from: https://IHS.com



Data last undated on Sent 15, 2021, Accessed from: https://IHS.com	

inated Nationa	lly, by CDC
At Least One Dose	Fully Vaccinated
209,437,152	178,692,875
l	
63.10%	53.80%
209,207,284	178,560,437
73.80%	63.00%
13.0070	03.0070
195,413,367	167,638,491
75.70%	64.90%
50,751,403	45,115,016
92.80%	82.50%
	At Least One Dose 209,437,152 63.10% 209,207,284 73.80% 195,413,367 75.70% 50,751,403

Data last updated on Sept. 15, 2021. Accessed from: https://covid.cdc.gov/covid-data-tracke